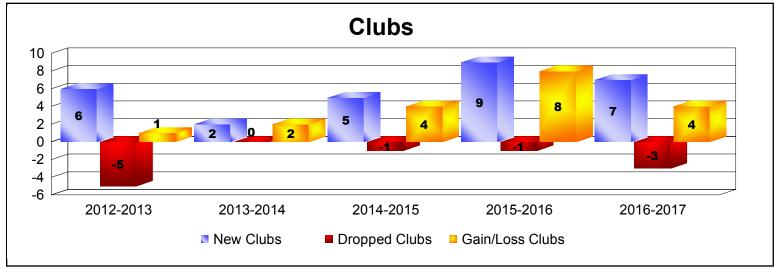
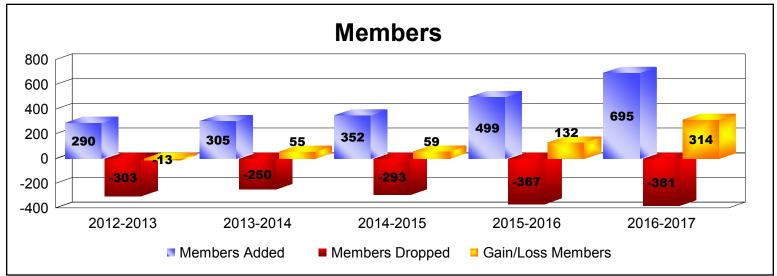
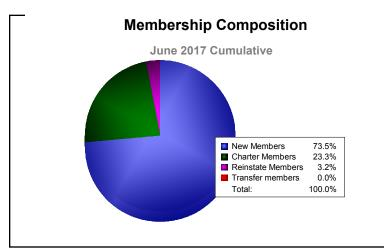
District B 4

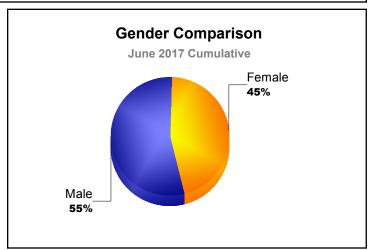
As of June 2017 Cumulative

Year	New Clubs	Dropped Clubs	Gain/ Loss Clubs	New Members	Charter Members	Reinstate Members	Transfer Members	Total Member Added	Total Members Dropped	Gain/ Loss Members
2012-2013	6	-5	1	107	142	38	3	290	-303	-13
2013-2014	2	0	2	218	42	38	7	305	-250	55
2014-2015	5	-1	4	156	167	27	2	352	-293	59
2015-2016	9	-1	8	216	249	27	7	499	-367	132
2016-2017	7	-3	4	511	162	22	0	695	-381	314
Average	6	-2	4	242	152	30	4	428	-319	109









MBR0065 Page 1 of 1 7/21/2017 12:48:58PM